



✓ NewYork-¬ PresbyterianMorgan StanleyChildren's Hospital

Disclosures = NONE



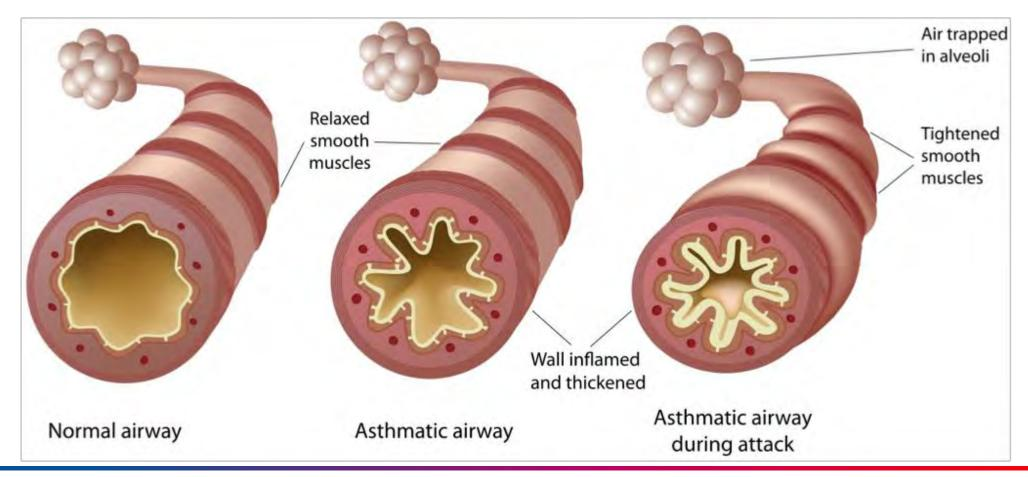


Learning Objectives

- 1. What do we know about air pollution exposure and childhood asthma?
- 2. How are children exposed to air pollution in the school environment?
- 3. What measures can be taken to reduce air pollution in the school environment?



Asthma is Both Chronic and Episodic





Triggers of Asthma

Allergens (pollen, mold, animal dander, and dust mites)

Respiratory infections

Weather

Tobacco smoke

Exercise

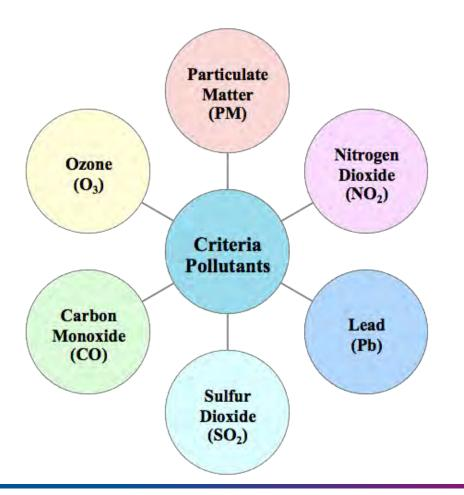
Air pollution








Environmental Protection Agency – Criteria Pollutants

















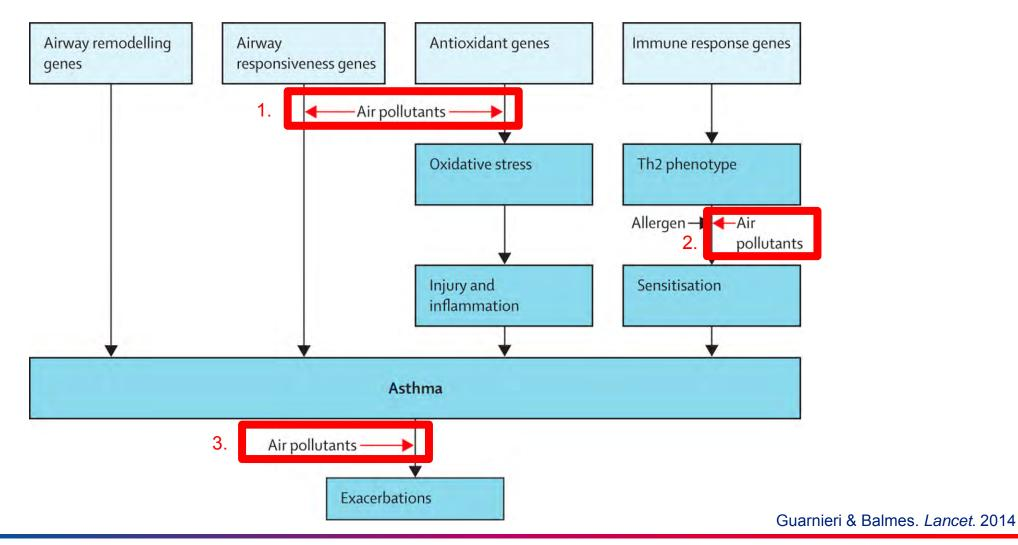








Air pollution exposure and asthma







Long-term Exposure to Air Pollution is a Cause of Childhood Asthma

Epidemiologic Evidence

- **Strong evidence** for childhood asthma and <u>long-term air pollution</u> especially TRAP (NO₂ and BC)

Mechanistic Evidence

- Support for biological plausibility
- Air pollution, especially PM_{2.5} and O₃ causes <u>airway remodeling</u> and increased incidence/severity of asthma-like phenotypes

Clinical Considerations

- Air pollution causes lung function deficits, airway remodeling and other clinical parameters considered in the diagnosis of asthma
- Air pollution is a clinically plausible contributor to development and diagnosis of asthma

Workshop Conclusions

-Epidemiological and toxicological evidence convincingly indicate a causal induction of new childhood asthma by long-term outdoor air pollution exposure

Adapted from: Thurston G, et al. Ann Am Thorac Soc. 2020

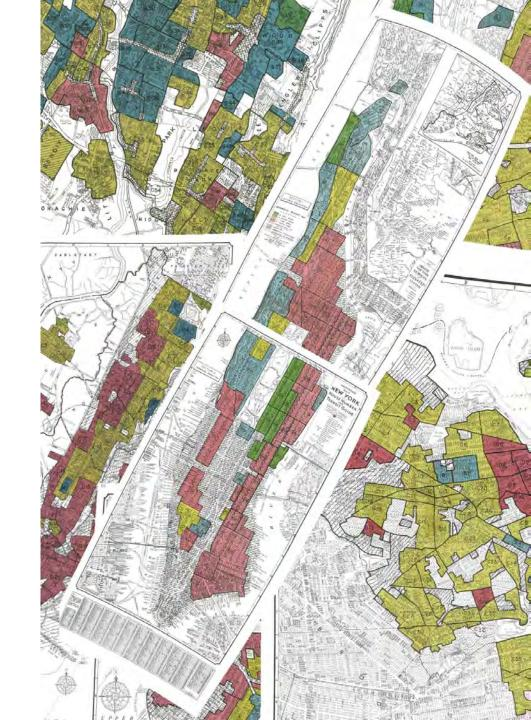




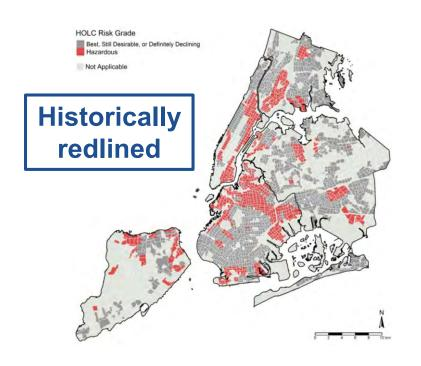
Historical Redlining

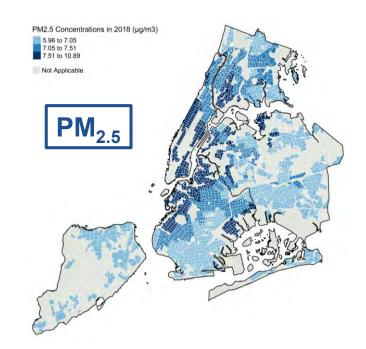
In the 1930s the Home Owners' Loan Corporation (HOLC) used maps to distinguish perceived risk for mortgage lending based on factors including racial composition

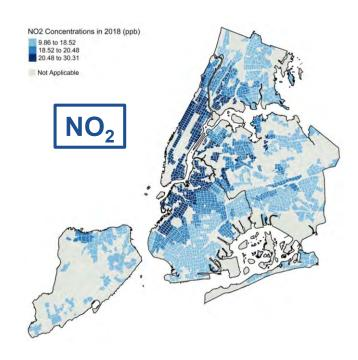
Discriminatory practices have perpetuated racial segregation, poverty, and influenced where highways and other point pollution sources were placed



Pollution Concentrations are Higher in Redlined Compared to Other Neighborhoods in NYC







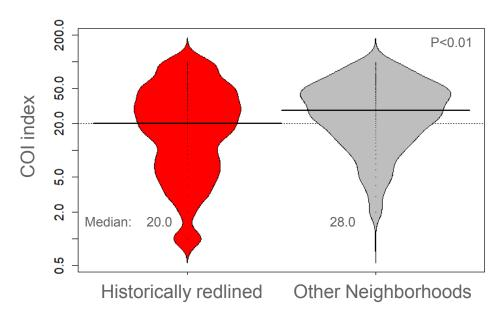
Lovinsky-Desir et al. ISEE Conference. 2021



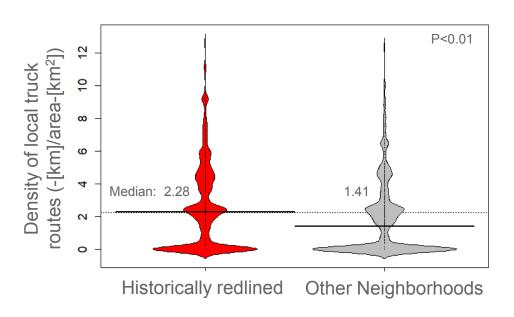


Redlined neighborhoods have more social vulnerability and air pollution sources than non-redlined neighborhoods

Childhood Opportunity Index



Density of Truck Traffic

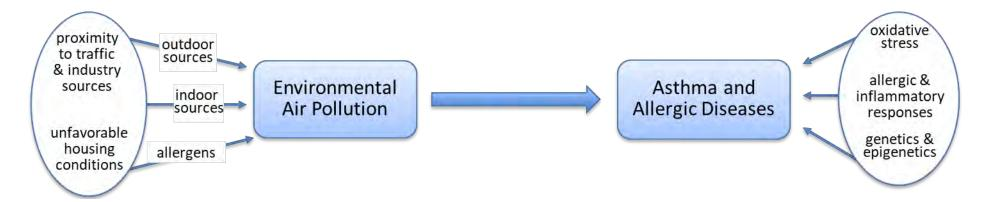


Jung et al. Environment International. 2022





Complex interactions between air pollution exposure, social determinants of health, and asthma

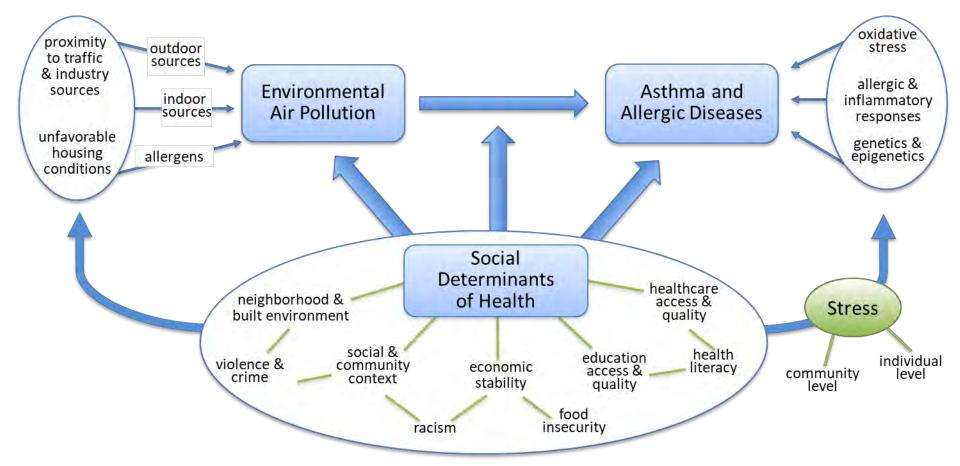


Cook, Argenio, & Lovinsky-Desir. J Allergy Clin Immunol. 2021





Complex interactions between air pollution exposure, social determinants of health, and asthma



Cook, Argenio, & Lovinsky-Desir. J Allergy Clin Immunol. 2021

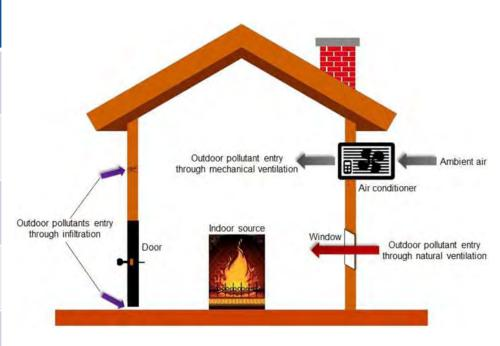






Common Indoor Sources of Pollution

Pollutant	Sources
PM	Cooking stoves, fireplaces, smoking, outdoor air
SO ₂	Cooking stoves, fireplaces, outdoor air
NO_2	Cooking stoves, fireplaces, outdoor air
CO	Cooking stoves, fireplaces, water heater, outdoor air
Ozone	Air cleaning device with high voltage, outdoor air



Leung DYC, et al. Front Environ Sci. 2015






Schools are often located near major roadways

- 114,644 US public and private schools grades pre K-12 (2005-06)
- 3.2 million children

 (6.2%) attended schools
 within 100 meters of a major roadway
- Schools serving predominately Black students were 18% more likely to be near a major roadway



Kingsley SL, et al. J Expo Sci Environ Epidemiol. 2014



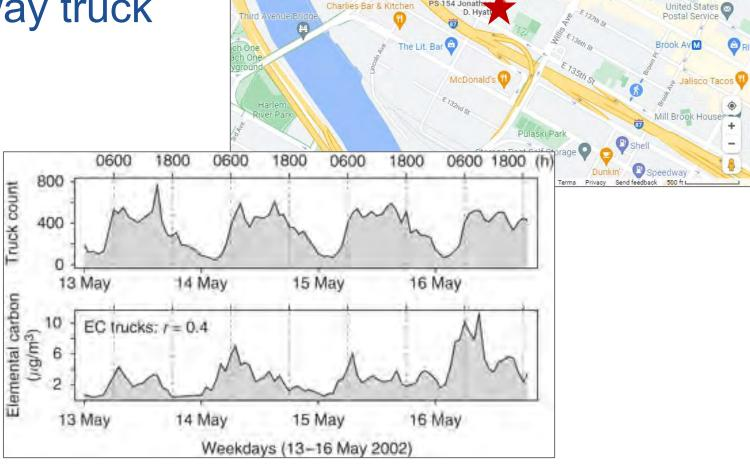


Outdoor pollution near school closely related to highway truck traffic counts

Truck traffic counts

School-site elemental carbon (EC) concentrations

Highest peaks early morning rush hour traffic



Spira-Cohen, et al. J Expo Sci Environ Epidemiol. 2011

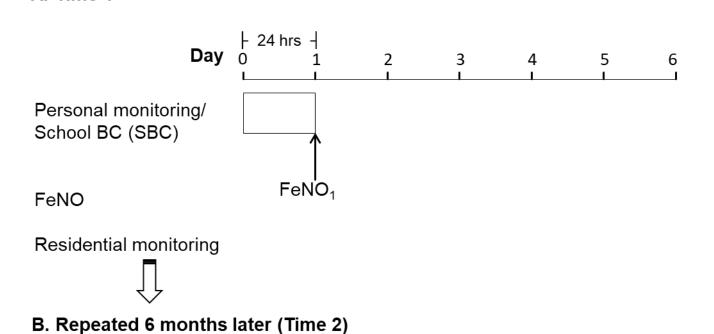




Personal Pollution Monitoring in NYC Schools

A. Time 1

- 114 children ages 1-14 years (61% Dominican, 39% Black)
- Personal Black Carbon monitors for two 24-hr periods, 5 days apart
- Airway inflammation measured after pollution monitoring



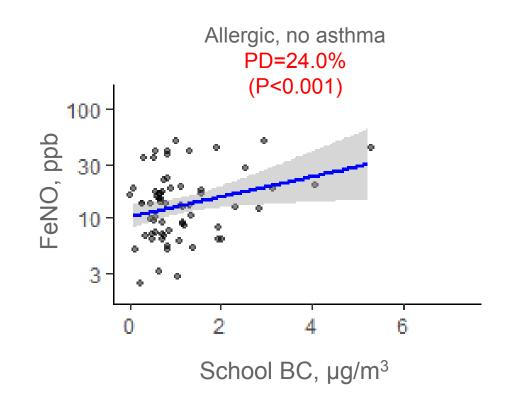
Jung KH, et al. Environmental Health Perspect. 2021





Personal exposure to BC during school associated with increased airway inflammation

	% difference	95% CI	p-value
School BC	7.47%	1.31, 13.9	0.02
Commute BC	6.82%	0.70, 13.3	0.03
Non-school BC	1.92%	-1.09, 5.13	0.22
Residential BC	-0.50%	-9.88, 9.75	0.92



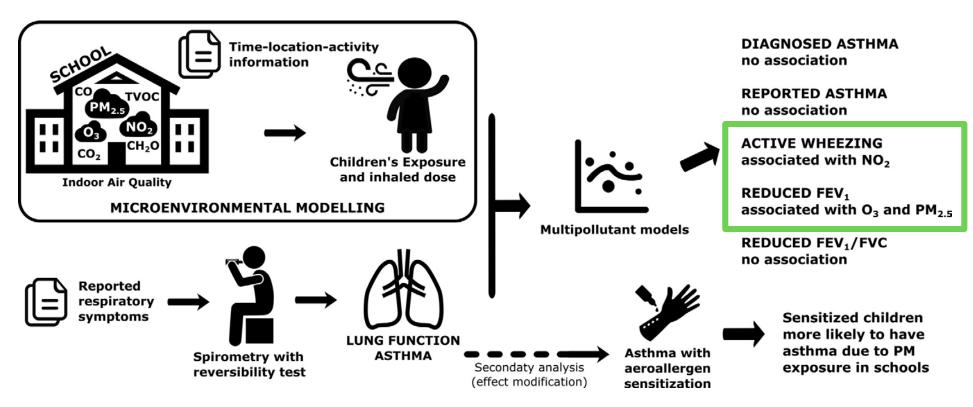
Jung KH, et al. Environmental Health Perspect. 2021





Indoor air pollution in nursery and primary schools in Portugal associated with asthma outcomes

648 pre-school and 882 primary school children in Portugal



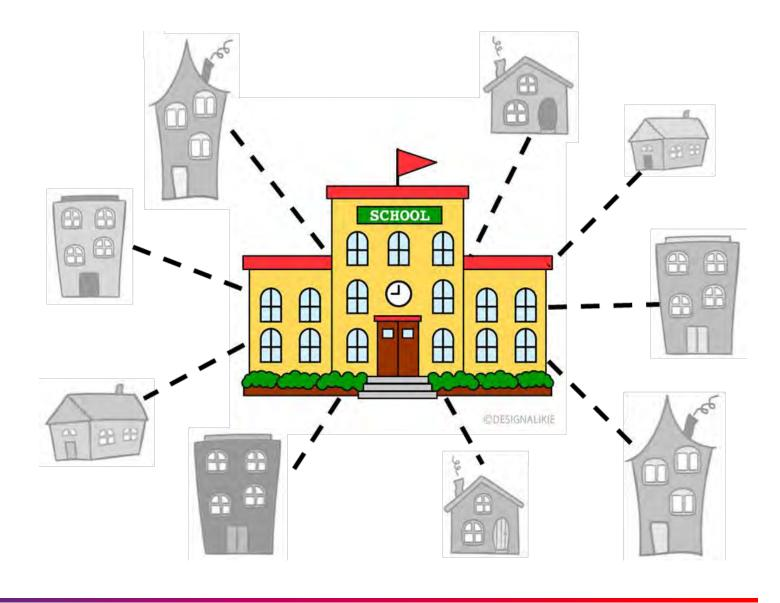
Branco PTBS, et al, et al. Environ Sci Technol. 2018





School vs.
Home
Environmental
Exposures and
Respiratory
Outcomes









Philadelphia school district to install new air purifiers despite concerns from air quality specialist

By Neena Hagen | Jul 21, 2021, 7:07pm EDT





Philadelphia school officials believe the new \$4.5 million air and surface purifiers are safe for students when they return for in-person learning. The district plans to install 9,500 devices by the end of the month.

Let's clear the air on air purifiers and COVID

HEPA FILTER

The News&Observer







UPDATED SEPTEMBER 20, 2021 9:17 AM





Can HEPA Air Purifiers Capture the Coronavirus?

UPDATED NOVEMBER 18, 2020 We've updated this guide to reflect current understanding about airborne transmission.



High Efficiency Particulate Air (HEPA) Filter



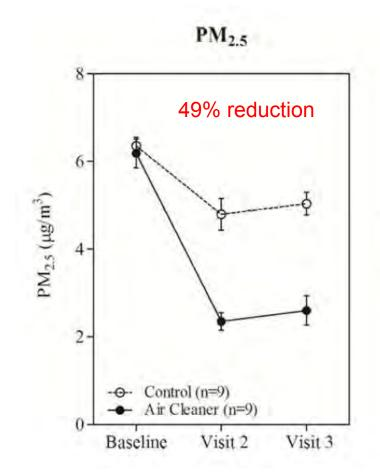


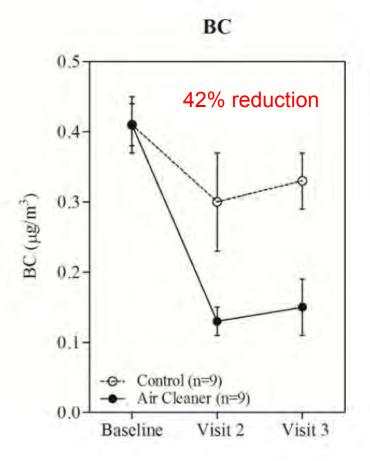
HEPA filters in Boston classrooms reduced pollution concentrations

25 children with asthma, age 6-10 years (60% Black, 24% Hispanic)

9 intervention (air cleaner with HEPA filter) and 9 control classrooms over 6 months

Modest improvements in lung function and asthma symptoms in intervention compared to control groups





Jhun, et al. J Allergy Clin Immunol Pract. 2018

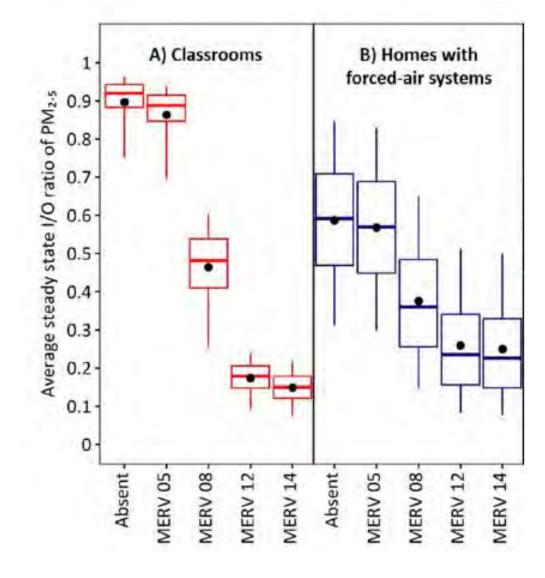




Enhanced filters in schools and homes to reduce indoor exposure to pollution in Detroit

Estimated indoor PM_{2.5} in 290 schools in Detroit

More efficient filters in schools would reduce asthma-related health burden (decreased asthma symptom days)



MERV: minimum efficiency reporting value (HEPA = MERV ≥ 17)

Martenies & Batterman. Environ Sci Technol. 2018



It's a great day to be active outside!

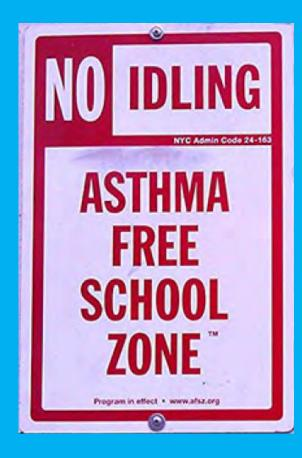
It's a good day to be active outside.

It's OK to go outside and be active for recess or PE class. For longer activities, take it a little easier.

Take it a little easier if you do any outside activities

It's a good day to play inside.





Around Schools...

- Ask bus driver and carpool drivers to turn off their engines if parked more than 30 seconds.
- Play or exercise as far as possible from busy roads.
- Check the Air Quality Index daily or download the mobile app at www.airnow.gov.

New York

10-DAY FORECAST						
Sun	*	43° -	_	64°		
Mon	•	54°		66°		
Tue	40%	58°		68°		
Wed	*	54°	_	68°		
Thu	*	51°	_	65°		
Fri	*	52°	_	66°		
Sat	*	56°	_	- 69°		
Sun	40%	55°		66°		

AIR QUALITY

27 - Good

Air quality index is 27, which is similar to yesterday at about this time.

Take home messages

- 1. What do we know about air pollution exposure and childhood asthma?
 - Air pollution causes asthma and worsens asthma symptoms
- 2. How are children exposed to air pollution in the school environment?
 - The predominant source of indoor air pollution in school is from outdoor sources, particularly traffic related pollution
- 3. What measures can be taken to reduce air pollution in the school environment?
 - Air filtration devices that include HEPA filters can reduce air pollution in classrooms along with education programs such as the Air Quality Flag Program





ENVIRONMENTAL JUSTICE: Adding the Freedom of Choice

The color of your skin or the thickness of your wallet shouldn't determine your ability to breathe clean air.



Acknowledgements

Mentors/Advisors

Rachel Miller

Meyer Kattan

Andrew Rundle

Matt Perzanowski

Steve Chillrud

Jeff Goldsmith

Aimee Layton

Patrick Ryan

Research Team

Irene Jung

Kira Argenio

James Quinn

Kimberly Sanchez

Perri Yaniv

Bob Garofano

Marcela Pierce

Laurie Murray

Kathleen Goodwin

Zachary Pitowsky

Collaborators

Kevin Konty

Sophia Day

Jean Marie Bruzzese

Jeanette Stingone

Cole Brokamp

Other Supporters

Jordan Orange

Beverley Sheares

Jahar Bhattacharya

Larry Stanberry

ASPIRE!

Participants and Families

Pediatric Pulmonary Division

Miller lab

Perzanowski lab

Inner City Asthma
Consortium

Funding Sources

Harold Amos Medical Faculty Development Award Program
NIH Mentored Career Scientist Award (1K01HL140216-1)
NIEHS Center Career Development Award
ECHO OIF Award

